FISHPOOLS

The south east's largest quality furniture store



VARESE COLLECTION

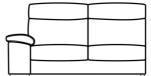
The Varese leather sofa collection has a luxury high back design with supported head rest cushions that will add value to any living room. Sofas are available in various sizes with a matching armchair, plus corner options which you can size for the perfect fit. Choose from a range of high quality Italian leathers.

Features

- Wooden frames padded with differentiated density polyurethane foam and spring system with intertwined elastic straps
- Seat cushions made from differentiated density polyurethane foam with helical steel spring inserts
- Back cushions made from polyester fibre
- Available in a selection as static or electric power recliner options
- Foot colour options Wenge or Natural Light



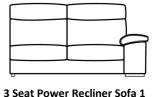
3 Seat Sofa With 2 Power Recliners W 224 x D 102 x H 104 cm



3 Seat Power Recliner Sofa 1 **LHF Arm** W 194 x D 102 x H 104 cm



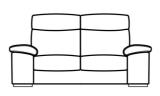
RHF Arm



W 194 x D 102 x H 104 cm

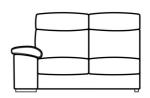


2 Seat Sofa With 2 Power Recliners W 182 x D 102 x H 104 cm

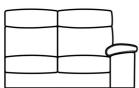


2 Seat Maxi Sofa With 2 Power 2 Seat Maxi Power Recliner Sofa Recliners

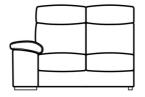
W 198 x D 102 x H 104 cm



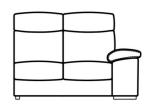
1 LHF Arm W 167 x D 102 x H 104 cm



2 Seat Maxi Power Recliner Sofa 1 RHF Arm

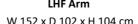


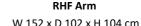
2 Seat Power Recliner Sofa 1 **LHF Arm**



2 Seat Power Recliner Sofa 1 **RHF Arm**

W 167 x D 102 x H 104 cm







Power Recliner Chair W 110 x D 102 x H 104 cm



Power Recliner Mid Size Chair 1 Power Recliner Mid Size Chair 1 LHF Arm

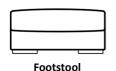


W 98 x D 102 x H 104 cm



RHF Arm

W 98 x D 102 x H 104 cm



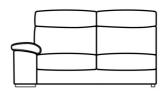
W 85 x D 65 x H 46 cm



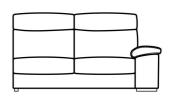
Storage Stool W 75 x D 55 x H 46 cm



3 Seat Sofa W 224 x D 102 x H 104 cm



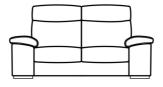
3 Seat Sofa 1 LHF Arm W 194 x D 102 x H 104 cm



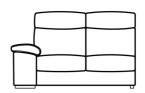
3 Seat Sofa 1 RHF Arm W 194 x D 102 x H 104 cm



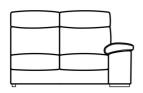
2 Seat Sofa W 182 x D 102 x H 104 cm



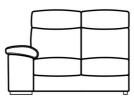
2 Seat Maxi Sofa W 198 x D 102 x H 104 cm



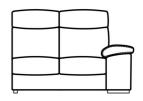
2 Seat Maxi Sofa 1 LHF Arm W 167 x D 102 x H 104 cm



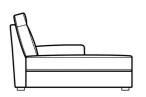
2 Seat Maxi Sofa 1 RHF ArmW 167 x D 102 x H 104 cm



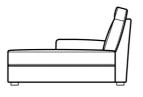
2 Seat Sofa 1 LHF Arm W 152 x D 102 x H 104 cm



2 Seat Sofa 1 RHF Arm W 152 x D 102 x H 104 cm



Chaise Longue 1 LHF Arm W 105 x D 170 x H 104 cm



Chaise Longue 1 RHF Arm W 105 x D 170 x H 104 cm



W 110 x D 102 x H 104 cm



Mid Size Chair 1 LHF Arm



Mid Size Chair 1 RHF Arm



Corner Unit

FISHPOOLS	
All sizes are approximate. Colour is for guidance only because v he colour as accurately as possible, all versions may vary in colo	

The south east's largest quality furniture store

115 High Street, Waltham Cross, Hertfordshire, EN8 7AL

01992 63 64 65